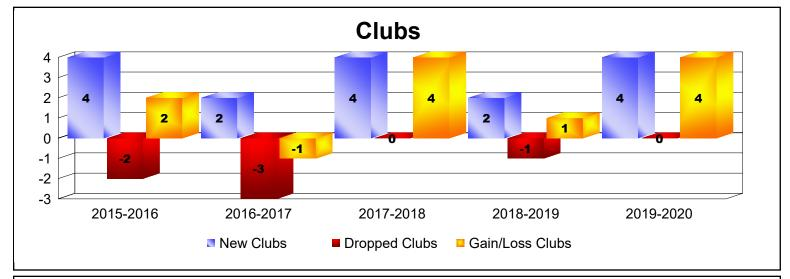
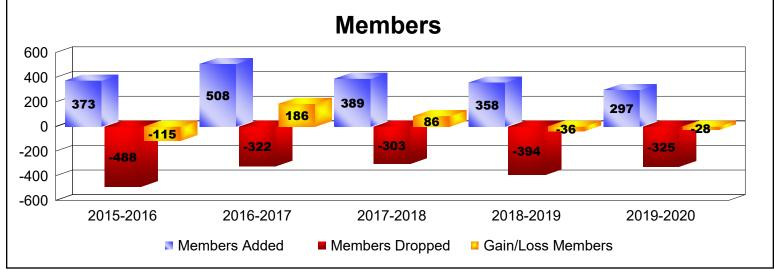
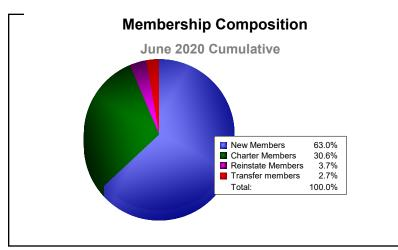
District 320 C

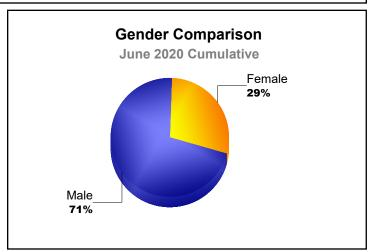
As of June 2020 Cumulative

Year	New Clubs	Dropped Clubs	Gain/ Loss Clubs	New Members	Charter Members	Reinstate Members	Transfer Members	Total Member Added	Total Members Dropped	Gain/ Loss Members
2015-2016	4	-2	2	261	97	11	4	373	-488	-115
2016-2017	2	-3	-1	355	65	85	3	508	-322	186
2017-2018	4	0	4	269	97	18	5	389	-303	86
2018-2019	2	-1	1	267	70	16	5	358	-394	-36
2019-2020	4	0	4	187	91	11	8	297	-325	-28
Average	3	-1	2	268	84	28	5	385	-366	19









MBR0065 Page 1 of 1 7/7/2020 3:46:30AM